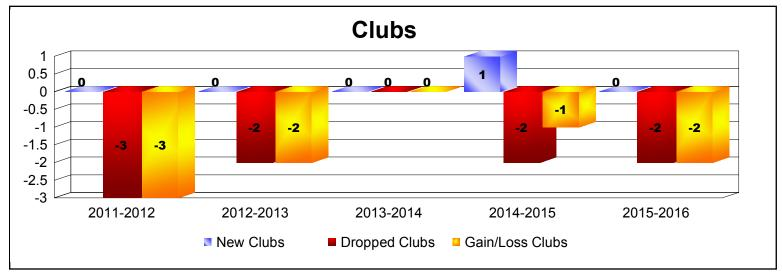
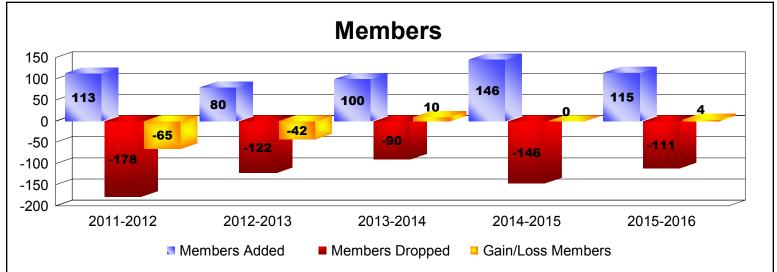
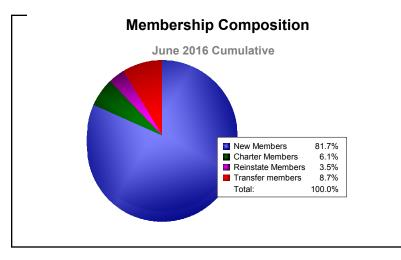
District 33 N

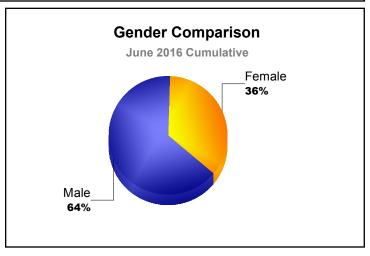
As of June 2016 Cumulative

Year	New Clubs	Dropped Clubs	Gain/ Loss Clubs	New Members	Charter Members	Reinstate Members	Transfer Members	Total Member Added	Total Members Dropped	Gain/ Loss Members
2011-2012	0	-3	-3	93	6	7	7	113	-178	-65
2012-2013	0	-2	-2	74	0	2	4	80	-122	-42
2013-2014	0	0	0	88	1	4	7	100	-90	10
2014-2015	1	-2	-1	113	23	3	7	146	-146	0
2015-2016	0	-2	-2	94	7	4	10	115	-111	4
Average	0	-2	-2	92	7	4	7	111	-129	-19









MBR0065 Page 1 of 1 9/15/2016 10:41:47AM